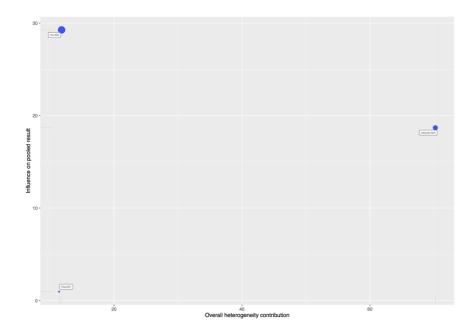
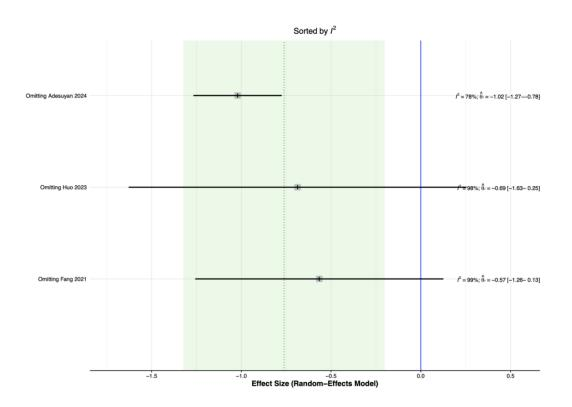
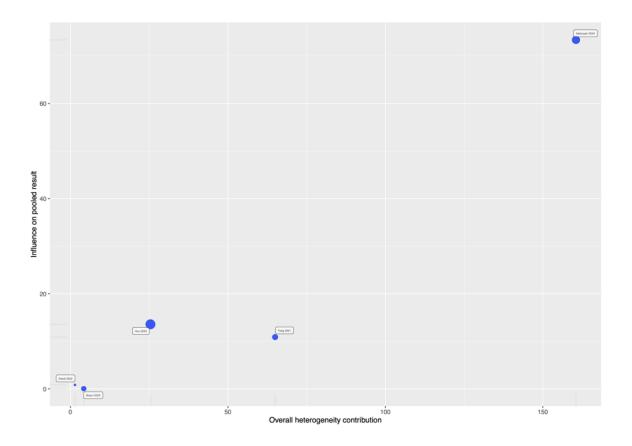
SUPPLEMENTARY FIGURES



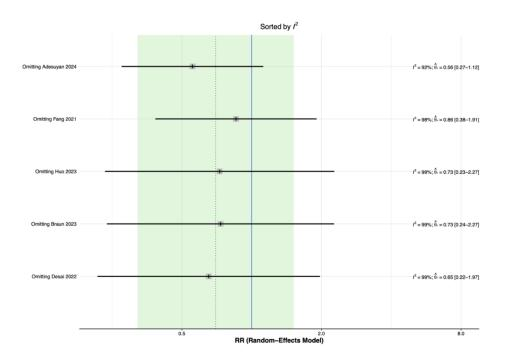
Supplementary Figure 1. Baujat plot on studies for hazard ratio (HR) of patients developing Alzheimer disease in Sildenafil vs. control group.



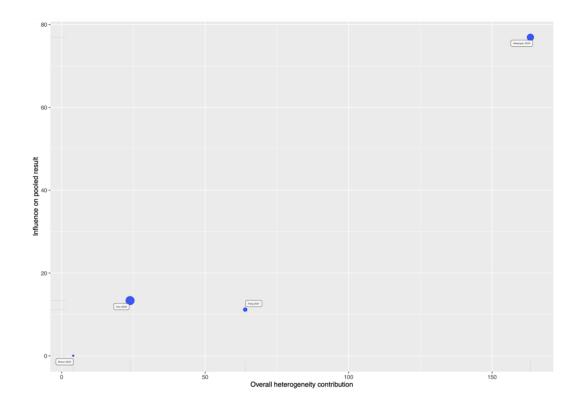
Supplementary Figure 2. Leave one out analysis on studies for hazard ratio (HR) of patients developing Alzheimer disease in Sildenafil vs. control group.



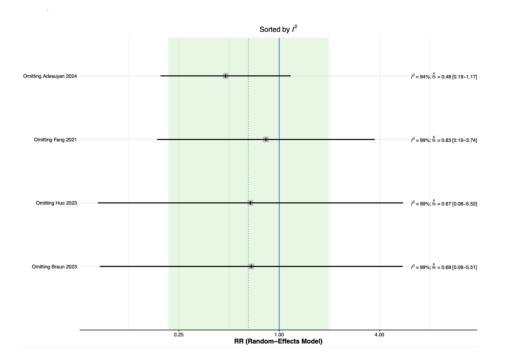
Supplementary Figure 3. Baujat plot on studies for risk ratio (RR) of patients developing Alzheimer disease in treatment vs. control group.



Supplementary Figure 4. Leave one out analysis on studies for risk ratio (RR) of patients developing Alzheimer disease in treatment vs. control group.



Supplementary Figure 5. Baujat plot on studies for risk ratio (RR) of male patients developing Alzheimer disease in treatment vs. control group.



Supplementary Figure 6. Leave one out analysis on studies for risk ratio (RR) of male patients developing Alzheimer disease in treatment vs. control group.