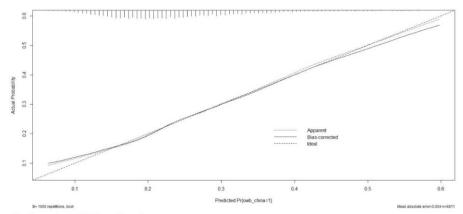
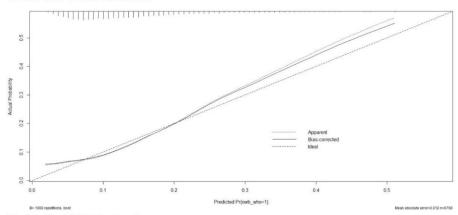
## **SUPPLEMENTARY FIGURE**

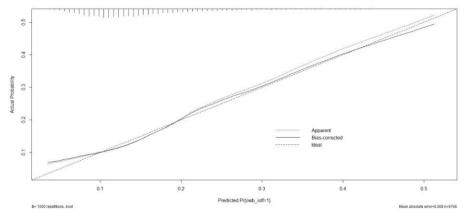
## Under the China criteria:



## Under the WHO criteria:



## Under the IOTF criteria:



Supplementary Figure 1. The calibration curve for each nomogram model under three different growth criteria.