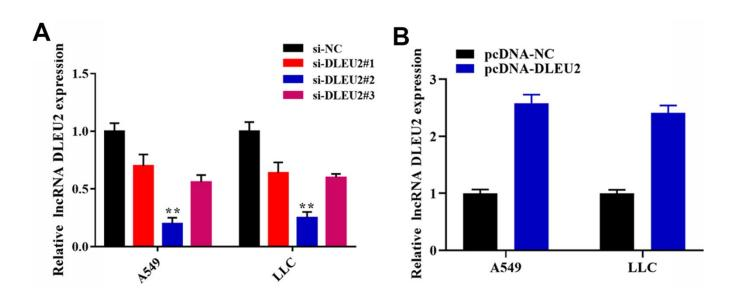
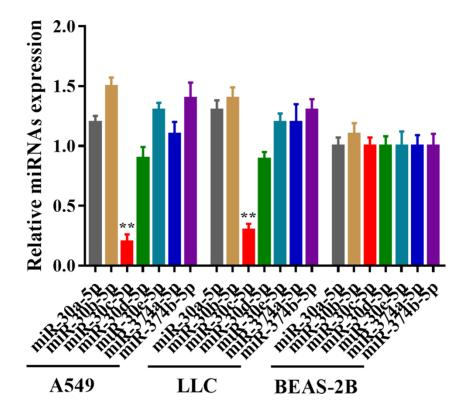
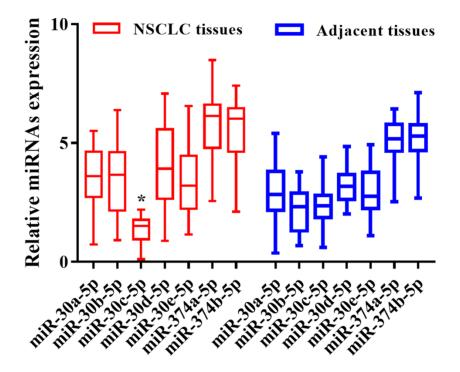
SUPPLEMENTARY FIGURES



Supplementary Figure 1. Expression of IncRNA DLEU2 in A549 and LLC cells were measured by qRT-PCR.



Supplementary Figure 2. Expression of miRNAs in NSCLC tissues was detected by qRT-PCR.



Supplementary Figure 3. Expression of miRNA in A549 and LLC cells were detected by qRT-PCR.